The Changing Student

September 2023

Pre-COVID

NYCOSS Survey, October 2017

But the most striking results from the Council's 2017 survey reveal growing concern about the needs of children and ability of schools to meet them. Most dramatically, the percentage of superintendents identifying increasing student mental health-related services as a funding priority rose from 35 percent in 2016, to 52 percent this year.

The survey yielded other signs of mounting concern among school district leaders about the needs of school children. For example, capacity to help students with non-academic needs was cited as a "significant problem" by 45 percent of superintendents, more than any other item.

NYCOSS Survey, February 2019

But our surveys reveal high levels of concern among superintendents about the problems children and their families are encountering in life away from school, and about how their needs can be met.

The most noted finding in our survey report a year ago was the surge in the number of superintendents identifying improving mental health services as a leading funding priority. The share of superintendents targeting those services as one of the top three funding priorities for their schools climbed from 35 percent in 2016 to 52 percent in 2017 and surpassed improving extra academic help as the most widely cited priority for the first time ever.

Improving student mental health services was again named as a priority by more superintendents than any other option in this year's survey. The share of superintendents doing so also climbed again, to 56 percent.

Post COVID

Student Mental Health

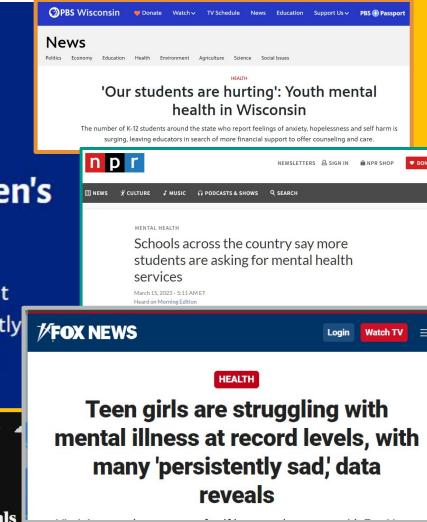


Pediatricians, Child and
Adolescent Psychiatrists,
Children's Hospitals Declare
National Emergency for Children's
Mental Health

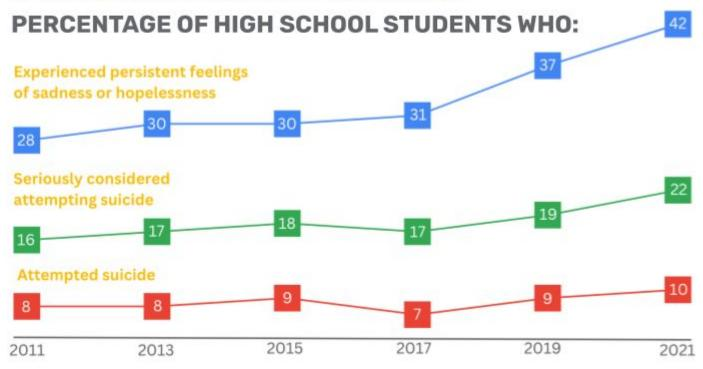
The AAP, American Academy of Child and Adolescent
Psychiatry and Children's Hospital Association recently
declared a national state of emergency for child and
adolescent mental health.

Read Here





STUDENTS UNDER STRESS



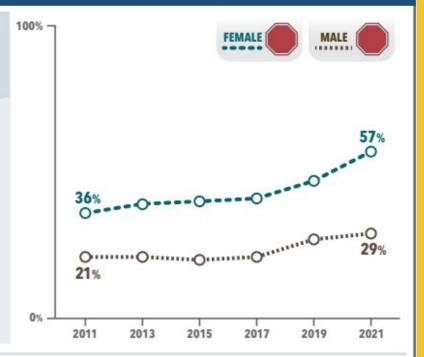
Trends in the Percentage of High School Students Who


Experienced Persistent Feelings of Sadness or Hopelessness during the Past Year, United States, YRBS, 2011-2021

10-Year Trend Description

by Sex

The percentage of female and male students who experienced persistent feelings of sadness or hopelessness increased from 2011 to 2021.





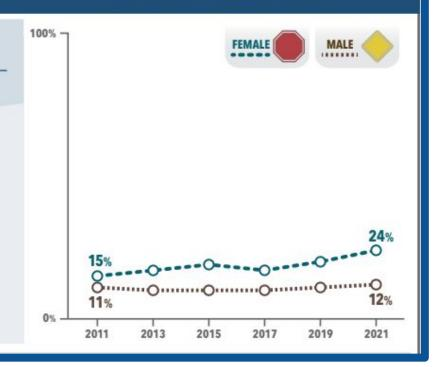
Trends in the Percentage of High School Students Who


Made a Suicide Plan during the Past Year, United States, YRBS, 2011-2021

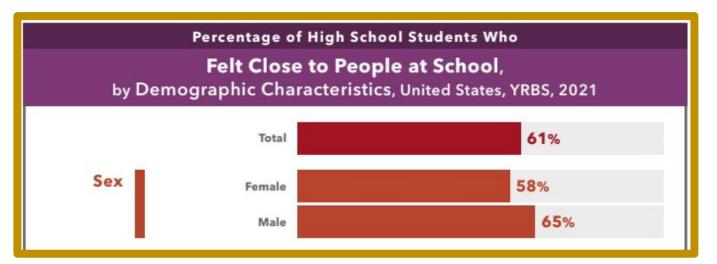
10-Year Trend Description

by Sex

The percentage of female students who made a suicide plan increased from 2011 to 2021. The percentage of male students who made a suicide plan did not change.









Student Behavior (School)





SIGN IN / SIGN UP

A DIFFERENT KIND OF LEARNING LOSS

Student behavior at every grade level h changed over the last three years. Here's educators have adjusted the way they tea



Survey Shows





EducationWeek.

Published May 9, 2023 7:42am EDT

Threats of Student Violence and Misbehavior Are Rising, Many **School Leaders Report**



THE NOT-SO-NORMAL YEAR

Behavior vs. books: US students are rowdier than ever post-COVID. How's a teacher to teach?

ez USA TODAY Updated 8:37 AM EDT Jun. 15, 2023

THE HILL

From bad to worse: Student misbehavior rises further since return of in-person classes

BY LEXI LONAS - 05/01/23 6:00 AM ET



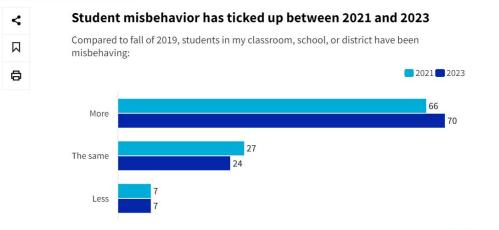




EdW

Student Behavior Isn't Getting Any Better, Survey Shows

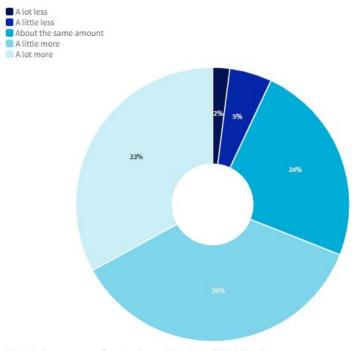
* A Flourish chart



SOURCE:EdWeek Research Center surveys, 2021, 2023

A third of educators say students have been misbehaving "a lot more" compared with before the pandemic

Compared to fall of 2019, students in my classroom, school, or district have been misbehaving:



^{*}Results show responses from teachers, principals, and district leaders SOURCE: EdWeek Research Center survey, 2023



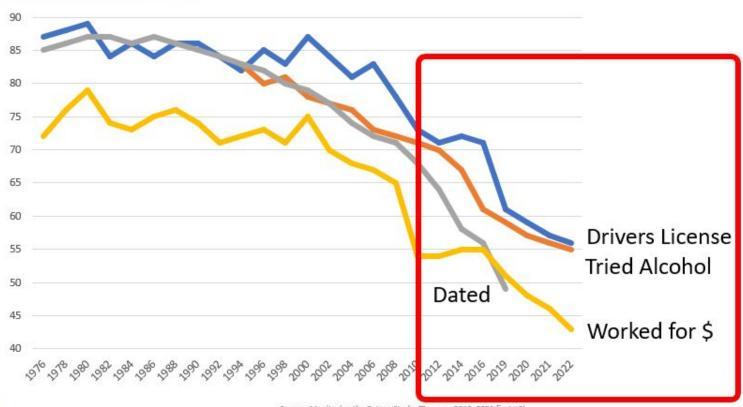
Algonquin	
School Year	# Referrals
2018-19	189
2022-23	453
% Change	140%

APHS		
School Year	# Referrals	
2018-19	500	
2022-23	1313	
% Change	163%	

Student Behavior (Outside of School)



Percentage of 12th Graders Who Have:





Student Engagement





News

Products

Contact

News in Focus

Business & Money

Science & Tech

Lifestyle & Health Policy & Public Interest

The Kids Are Not Alright: Student engagement is a major concern, survey finds

NEWS PROVIDED BY Gradient Learning →

17 Jan, 2023, 09:00 ET

80% of educators are worried about







EDSURGE PODCAST

Student Disengagement Has Soared Since the Pandemic. Here's What Lectures Look Like Now

By Jeffrey R. Young

Dec 13, 2022





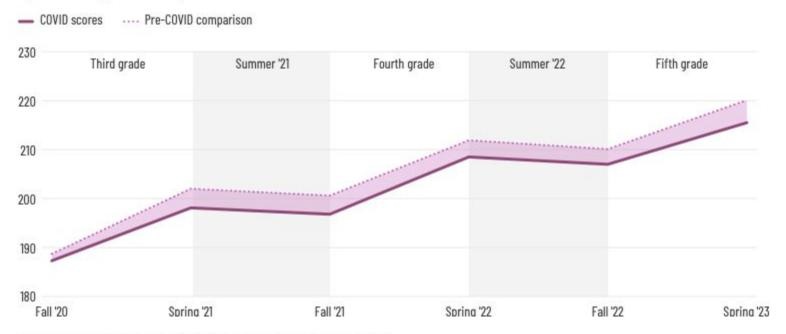


This article is part of the guide: Attention Please: Professors Struggle With Student Disengagement.

https://www.chalkbeat.org/2023/7/11/23787212/nwea-learning-loss-academic-recovery-testing-data-covid

Learning loss persists through this spring

Lines show the scores of fifth graders this spring tested on math skills for three years starting in 2020, compared against their pre-COVID peers.



Scores are taken from the MAP Growth math assessment test.

Chart: Thomas Wilburn • Source: NWEA

Student Attendance







Millions of students missing weeks of school as attendance tanks across US

School relationships frayed during pandemic, leaving parents and children questioning the need for regular Bianca Vázquez Toness, AP Education Writer

Aug. 11, 2023







VIDEO

ELECTION 2024

Students are chronically absent across the country. COVID seems to have made it worse.

Experts say solutions have to include the community and hands-on involvemen

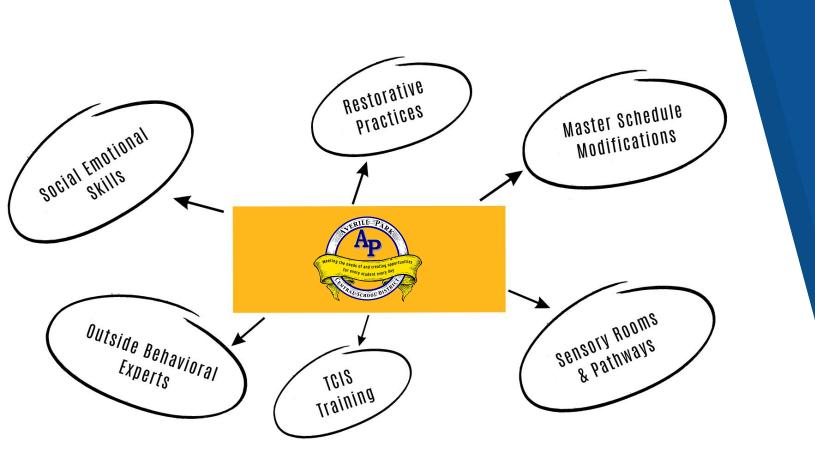
By Arthur Jones II April 17, 2023, 7:23 PM





District Response





Going Forward



ELEMENTARY SCHOOLS

- Second Step
- MTSS-I NYS Grant

HIGH SCHOOL

- Schoolwide Expectations
- We Make AP a Great Place to Be
- Monthly Grade Leve Assemblies

MIDDLE SCHOOL

- Dynamic Mindfulness NYS Grant
- Team Building Tuesdays
- Second Step

OUTSIDE

- START Center
- Outside Expertise